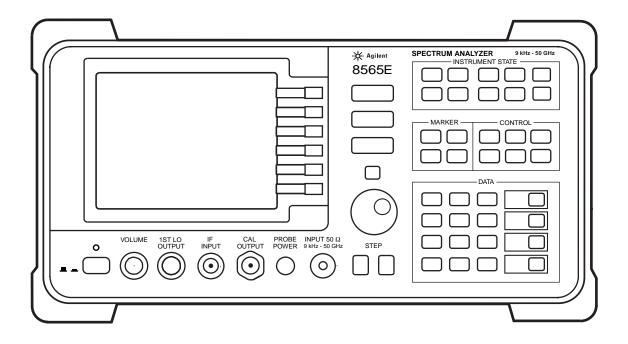


Agilent 8560 E-Series Spectrum Analyzers

Data Sheet

8560E 30 Hz to 2.9 GHz 8561E 30 Hz to 6.5 GHz 8562E 30 Hz to 13.2 GHz 8563E 30 Hz to 26.5 GHz 8564E 30 Hz to 40 GHz 8565E 30 Hz to 50 GHz



Unless noted, all specifications describe the instruments' warranted performance under the following conditions: 5-minute warm-up from ambient conditions, autocoupled controls, digital display, IF ADJ ON, REF LVL CAL adjusted, SECOND IF OUTPUT and 1ST LO OUTPUT terminated in 50 $\Omega.$ After a 30-minute warm-up, and over a temperature range of 20 °C to 30 °C, the preselector does not have to

be peaked at each signal of interest; under these conditions factory preselector peak values are sufficient to meet all specifications. Typical performance is nonwarranted. Supplemental characteristics are denoted by "nominal" and "approximately"; these constitute nonwarranted functional performance information derived during the design process and are not tested on a continuing basis.



99 Washington Street Melrose, MA 02176 Fax 781.665.0780



Innovating the HP Way

TestEquipmentDepot.com

Frequency specifications, Agilent 8560 E-series

Frequency range

| | 8560E | 8561E | 8562E | 8563E | 8564E | 8565E |
|----------|-----------------------|-----------------------|-----------------------|-----------------------|-----------------------|-----------------------|
| Internal | 30 Hz ² to | 30 Hz ² to | 30 Hz ² to | 30 Hz ¹ to | 30 Hz ¹ to | 30 Hz ¹ to |
| mixing | 2.9 GHz | 6.5 GHz | 13.2 GHz | 26.5 GHz | 40 GHz | 50 GHz |
| External | 18 GHz to |
| mixing | 325 GHz |

| Frequency band | Harmonic mixing mode (N) |
|-----------------------|--------------------------|
| 30 Hz to 2.9 GHz | 1 |
| 2.75 GHz to 6.46 GHz | 1 |
| 5.86 GHz to 13.2 GHz | 2 |
| 12.4 GHz to 26.8 GHz | 4 |
| 26.4 GHz to 31.15 GHz | 4 |
| 31.0 GHz to 50 GHz | 8 |
| | |

Frequency reference

| .,, | | Option 103 |
|------------------------------------|----------------------------|-----------------------|
| Temperature stability ³ | ±1 x 10 ⁻⁸ | ±1x10 ⁻⁶ |
| Aging (per year) | ±1 x 10 ⁻⁷ | ±2x10 ⁻⁶ |
| (per day nom.) | $\pm 5 \times 10^{-10(4)}$ | |
| Initial achievable accuracy | $\pm 2.2 \times 10^{-8}$ | ±1 x 10 ⁻⁶ |
| Short-term warm-up | | |
| accuracy factors (nominal) | | |
| 5 minute | ±1 x 10 ⁻⁷ | |
| 15 minute | ±1 x 10 ⁻⁸ | |

Frequency readout accuracy

(Start, stop, center, and marker frequency functions)

Span >2 MHz x N^5 ±(freq readout x freq ref accuracy⁶

+5% x span +15% x RBW +10 Hz)

±(freg readout x freg ref accuracy⁶ Span ≤2 MHz x N^5

+1% x span +15% x RBW +10 Hz)

Frequency counter accuracy

| Marker count accuracy | ±(marker freq x freq ref |
|----------------------------|---|
| (S/N ≥25 dB) | accuracy ⁶ +2 Hz x N ⁵ |
| | +1 LSD of counter) |
| Accuracy at 1 GHz | ±225 Hz (5 minute warm-up) ⁷ |
| (25 °C, 1 yr aging, marker | ±135 Hz (15 minute warm-up) ⁷ |
| resolution = 1 Hz) | ±3003 Hz (Option 103) |
| Delta count accuracy | ±(delta freq x freq ref accuracy ⁶ |
| $(S/N \ge 25 dB)$ | +4 Hz x N ⁵ +2 LSD) |
| Counter resolution | Selectable from 1 Hz to 1 MHz |

Frequency span

| Range | 0, 100 Hz to full span |
|-------|--------------------------------------|
| | (100 Hz x N ¹⁰ when using |
| | external mixers) |

Accuracy

Span >2 MHz x N⁵ ±5% Span \leq 2 MHz x N⁵ ±1%

^{1. 8563}E, 8564E, 8565E require Option 006 for operation below 9 kHz.

^{2.} 8560E, 8561E, 8562E minimum frequency in AC coupled mode is 100 kHz. In DC coupled mode minimum frequency is 30 Hz.

3. -10 °C to +55 °C, referenced to 25 °C

^{4.} After 7-day warm-up

^{5.} N = harmonic mixing mode number

^{6.} Frequency reference accuracy = aging x time since last adjustment + initial achievable accuracy + temperature stability

^{7.} Short term warm-up accuracy factors have been included in this calculation.

Frequency specifications, continued

 $50 \mu s$ to 6000 s

Sweep time

Range

Span = 0 HzSpan ±100 Hz

RBW ≥300 Hz 50 ms to 2000 s RBW ≤100 Hz 50 ms to 100 ks

Accuracy (Span = 0 Hz)

Sweep time ≥30 ms ±1% (digitized trace data) Sweep time <30 ms ±10% (analog trace data)

(non-Option 007) Sweep time <30 ms

±0.1% (digitized trace data) (Option 007¹)

Sweep trigger

delayed, free run, single, line, video, external

Resolution bandwidth

Range (-3 dB) 1 Hz to 1 MHz in a 1, 3, 10 sequence

and 2 MHz (3 MHz at -6 dB)

Option 103 10 Hz to 1 MHz in a 1, 3, 10 sequence

and 2 MHz (3 MHz at -6 dB)

Accuracy 1 Hz to 300 kHz ±10%

1 MHz ±25%

2 MHz +50%, -25%

Selectivity (-60 dB/-3 dB BW ratio)

RBW ≥300 Hz <15:1 RBW ≤100 Hz <5:1

Video bandwidth 1 Hz to 3 MHz in a 1, 3, 10 sequence

range

Noise sidebands (see figure 1)

Center Frequency ≤1 GHz

| Offset | | Opt. 103 |
|-----------------------|-------------------------------|-------------------------------|
| 100 Hz | ≤88 dBc/Hz ² | ≤70 dBc/Hz ² |
| 1 kHz | \leq 97 dBc/Hz ² | \leq 90 dBc/Hz ² |
| 10 kHz ⁶ | ≤113 dBc/Hz ³ | ≤113 dBc/Hz ³ |
| 30 kHz ^{6,8} | ≤113 dBc/Hz ⁴ | ≤113 dBc/Hz ⁴ |
| 100 kHz ⁷ | ≤117 dBc/Hz ⁵ | ≤117 dBc/Hz ⁵ |

Residual FM

(zero span, 10 Hz RBW))

<1 Hz pk-pk x N^9 in 20 ms

<0.25 Hz pk-pk x N⁹ in 20 ms

 $<10 \text{ Hz pk-pk x N}^9 \text{ in 20 ms}$ Option 103

^{1.} Option 007 extends digitized trace data capability to sweep times <30 ms. 2. Add 5.2 x ((f/1 GHz)–1) for f >1 GHz and f \leq 2.9 GHz 3. Add 2.5 x ((f/1 GHz)–1) for f >1 GHz and f \leq 2.9 GHz

Add 3.0 dB x ((f/1 GHz)-1) for f > 1 GHz and $f \le 2.9$ GHz

^{5.} Add 2 dB for f >1 GHz and f ≤2.9 GHz

RBW \leq 1 k or Span \leq 745 kHz

^{7.} RBW ≥3 k or Span >745 kHz

Not specified at 30 kHz offset for 8564E and 8565E

^{9.} N = harmonic mixing mode number

Amplitude specifications, Agilent 8560 E-series

Range Displayed average noise level to +30 dBm

Maximum safe input level

Average continuous power $+30 \text{ dBm } (1 \text{ W}, \text{input attn} \geq 10 \text{ dB})$ Peak pulse power $+50 \text{ dBm } (100 \text{ W}, \text{input attn} \geq 30 \text{ dB})$

<1% duty cycle)

Maximum DC input voltage

 $\begin{array}{c} \text{DC coupled} & \pm 0.2 \text{ Vdc} \\ \text{AC coupled} & \pm 50 \text{ Vdc} \end{array}$

1 dB gain compression

Maximum power at mixer =

input power (dBm) – input attenuation (dB) 10 MHz to 2.9 GHz -5 dBm 2.9 GHz to 6.46 GHz +0 dBm³ 6.46 GHz to 26.8 GHz -3 dBm

26.8 GHz to 50 GHz +0 dBm (nominal)

Displayed average noise level (DANL) (see figure 2)

(0 dB attenuation, 1 Hz resolution bandwidth¹)

| (0 db attenuation, 1 mz re | 8560E | 8561E | 8562E | 8563E | 8564E, 8565E |
|----------------------------|----------|----------|----------|----------|--------------|
| 30 Hz ² | ≤90 dBm |
| 1 kHz ² | ≤105 dBm |
| 10 kHz | ≤120 dBm |
| 100 kHz | ≤120 dBm |
| 1 MHz to 10 MHz | ≤140 dBm |
| 10 MHz to 2.9 GHz | ≤149 dBm | ≤145 dBm | ≤151 dBm | ≤151 dBm | ≤145 dBm |
| 2.9 GHz to 6.46 GHz | | ≤145 dBm | ≤148 dBm | ≤148 dBm | ≤147dBm |
| 6.46 GHz to 13.2 GHz | | | ≤145 dBm | ≤145 dBm | ≤143 dBm |
| 13.2 GHz to 22.0 GHz | | | | ≤140 dBm | ≤140 dBm |
| 22.0 GHz to 26.8 GHz | | | | ≤139 dBm | ≤136 dBm |
| 26.8 GHz to 31.15 GHz | | | | | ≤139 dBm |
| 31.15 GHz to 40 GHz | | | | | ≤130 dBm |
| 40 GHz to 50 GHz | | | | | ≤127 dBm |

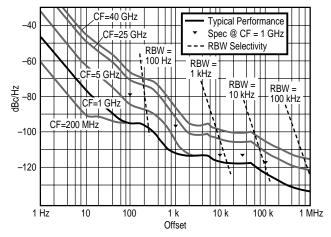


Figure 1. Noise sidebands normalized to 1 Hz BW versus offset from carrier

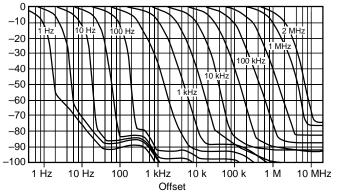


Figure 2. Typical on-screen dynamic range versus offset from 1 GHz center frequency for all RBWs (mixer level = –10 dBm)

^{1.} For Option 103, degrade DANL by 10 dB

^{2. 8563}E, 8564E, 8565E require Option 006 for operation below 9 kHz.

^{3. 8561}E: -3 dBm

| Dynamic range (see figure 3) Compression to noise ¹ | 8560E | 8561E | 8562E | 8563E | 8564E, 8565E |
|---|---------|----------|-----------|-----------|--------------|
| 10 MHz to 2.9 GHz | >146 dB | >140 dB | >146 dB | >144 dB | >145 dB |
| 2.9 GHz to 6.46 GHz | | >142 dB | >148 dB | >148 dB | >147 dB |
| 6.46 GHz to 13.2 GHz | | | >142 dB | >142 dB | >140 dB |
| 13.2 GHz to 22.0 GHz | | | | >137 dB | >137 dB |
| 22.0 GHz to 26.8 GHz | | | | >136 dB | >133 dB |
| 26.8 GHz to 31.15 GHz | | | | | >139 dB |
| 31.15 GHz to 40 GHz | | | | | >130 dB |
| 40 GHz to 50 GHz | | | | | >127 dB |
| Signal to distortion | | | | | |
| Harmonic ² | 8560E | 8561E | 8562E | 8563E | 8564E, 8565E |
| 20 MHz to 1.45 GHz | >95 dB | >88.5 dB | >95 dB | >94 dB | >92 dB |
| 1.45 GHz to 2 GHz | | >98.5 dB | >111.5 dB | >111.5 dB | >111 dB |
| 2 GHz to 3.25 GHz | | >119 dB | >119 dB | >119 dB | >113.5 dB |
| 3.25 GHz to 6.6 GHz | | | >117.5 dB | >117.5 dB | >111.5 dB |
| 6.6 GHz to 11 GHz | | | | >115 dB | >110 dB |
| 11 GHz to 13.4 GHz | | | | >114.5 dB | >108 dB |
| 13.4 GHz to 15.6 GHz | | | | | >109.5 dB |
| 15.6 GHz to 20 GHz | | | | | >105 dB |
| 20 GHz to 25 GHz | | | | | >103.5 dB |
| Intermodulation ³ | 8560E | 8561E | 8562E | 8563E | 8564E, 8565E |
| 10 MHz to 2.9 GHz | >108 dB | >103 dB | >108 dB | >107 dB | >104 dB |
| 2.9 GHz to 6.46 GHz | | >107 dB | >108.5 dB | >108.5 dB | >108 dB |
| 6.46 GHz to 13.2 GHz | | | >101.5 dB | >101.5 dB | >100 dB |

| Intermodulation | OSOUL | 03011 | 0302L | UJUJL | 03042, 03032 |
|-----------------------|---------|---------|-----------|-----------|-------------------|
| 10 MHz to 2.9 GHz | >108 dB | >103 dB | >108 dB | >107 dB | >104 dB |
| 2.9 GHz to 6.46 GHz | | >107 dB | >108.5 dB | >108.5 dB | >108 dB |
| 6.46 GHz to 13.2 GHz | | | >101.5 dB | >101.5 dB | >100 dB |
| 13.2 GHz to 22.0 GHz | | | | >98 dB | >98 dB |
| 22.0 GHz to 26.8 GHz | | | | >97.5 dB | >95.5 dB |
| 26.8 GHz to 31.15 GHz | | | | | >101 dB (nominal) |
| 31.15 GHz to 40 GHz | | | | | >95 dB (nominal) |
| 40 GHz to 50 GHz | | | | | >93 dB (nominal) |

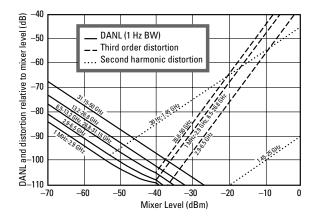


Figure 3. Agilent 8560E family nominal dynamic range

^{1. (1} dB compression - DANL) For Option 103, degrade compression to noise dynamic range by 10 dB.

2. 0.5 x (SHI - DANL at 2 x input frequency) For Option 103, degrade harmonic (SHI)

dynamic range by 5 dB.

^{3. 0.67} x (TOI - DANL) For Option 103, degrade intermodulation (TOI) dynamic range by

Spurious responses

General spurious responses

 $<(-75 + 20 \times log N^1) dBc$ (Mixer level -40 dBm)

| Second harmonic distortion input signal | Mixer level | Distortion | SHI | |
|---|----------------------|----------------------|----------------------|--|
| | WIIXEI IEVEI | Distortion | 3HI | |
| 20 MHz to 1.45 GHz | –40 dBm | ≤79 dBc ² | +39 dBm ² | |
| 1.45 GHz to 2 GHz | –10 dBm ³ | ≤85 dBc ³ | +75 dBm ³ | |
| 2 GHz to 13.25 GHz | | | | |
| 8562E, 8563E | –10 dBm | ≤100 dBc | +90 dBm | |
| 8564E, 8565E | –10 dBm | ≤90 dBc | +80 dBm | |
| 13.25 GHz to 25 GHz | –10 dBm | ≤90 dBc | +80 dBm | |

| Third order intermodulation distortion (Two −30 dBm signals, ≥1 kHz apart) | Mixer level | Distortion | TOI |
|---|--------------|----------------------|---------------------|
| 20 MHz to 2.9 GHz | –30 dBm each | ≤82 dBc ⁴ | +11 dBm |
| 2.9 GHz to 6.46 GHz | -30 dBm each | ≤90 dBc | +15 dBm |
| 6.46 GHz to 26.8 GHz | –30 dBm each | ≤75 dBc | +7.5 dBm |
| 26.8 GHz to 50 GHz | –30 dBm each | ≤85 dBc (nominal) | +12.5 dBm (nominal) |

| Image responses | Mixer level | |
|--------------------|-------------|---------|
| 10 MHz to 26.8 GHz | –10 dBm | −80 dBc |
| 26.8 GHz to 50 GHz | -30 dBm | -60 dBc |

| Multiple and out-of-band responses | Mixer level | | |
|------------------------------------|-------------|---------|--|
| 10 MHz to 26.8 GHz | –10 dBm | -80 dBc | |
| 26.8 GHz to 50 GHz | –30 dBm | –55 dBc | |

Residual responses

≤90 dBm, for the range from 200 kHz to 6.46 GHz, no input signal, 0 dB input attenuation

Display range

Viewing area approximately 7 cm (V) x 9 cm (H)

Scale calibration 10 x 10 divisions Log scale 10, 5, 2, 1 dB per division

Linear scale 10% of reference level per division

Scale fidelity

| | Incremental | Maximum |
|---------------|----------------------------------|--------------------------|
| Log range | 0 to -90 dB | 0 to -90 dB |
| RBW >= 300 Hz | $\pm 0.1 \text{ dB/dB}$ | ±0.85 dB |
| RBW <= 100 Hz | $\pm 0.2 \text{ dB}/2 \text{dB}$ | $\pm 0.85~\mathrm{dB^5}$ |
| Linear range | ±3% of reference level | |

^{1.} Excluding display related side bands at multiples of 60 Hz $\,$

Stofle: distortion –72 dBc, SHI +32 dBm
 8561E: mixer level –20 dBm, distortion –72 dBc, SHI +52 dBm
 8561E –78 dB distortion with two –30 dBm signals, 9 dBm TOI
 Maximum for 0 to –100 dB is ±1.5 dB

Reference level range

Log, adjustable in 0.1 dB steps

Linear, adjustable in 1% steps

30 Hz to 31.15 GHz 2.2 μ V to 7.07 V 31.15 GHz to 50 GHz 3.98 μ V to 7.07 V

Frequency response in dB, 10 dB input attenuation, dc coupled relative/typical relative/absolute²/typical absolute³

| | 8560E | 8561E | 8562E | 8563E | 8564E, 8565E |
|-------------------------------|---------------|------------------|------------------|------------------|-----------------|
| 100 MHz to 2 GHz | 0.7/0.7// | | 0.9/0.8// | 1.0/0.8// | 0.9/0.8// |
| 30 Hz ¹ to 2.9 GHz | 1/0.8/1.5/1.0 | 1.0/0.7/1.75/1.0 | 1.25/0.8/1.8/1.0 | 1.25/0.8/1.8/1.0 | 1.0/0.8/1.5/1.0 |
| 2.9 GHz to 6.46 GHz | | 1.5/1.1/2.5/1.5 | 1.5/1.1/2.5/1.5 | 1.5/1.0/2.4/1.5 | 1.7/1.4/2.6/1.8 |
| 6.46 to 13.2 GHz | | | 2.2/1.5/2.9/2.0 | 2.2/1.5/2.9/2.0 | 2.6/2.2/3.0/2.8 |
| 13.2 to 22 GHz | | | | 2.5/1.5/4.0/2.5 | 2.5/2.5/4.0/3.5 |
| 22 to 26.8 GHz | | | | 3.3/2.2/4.0/2.5 | 3.3/2.2/4.5/4.0 |
| 26.8 to 31.15 GHz | | | | | 3.1/2.9/4.0/3.0 |
| 31.15 GHz to 40 GHz (8564E) | | | | | 2.6/2.4/4.0/3.2 |
| 31.15 GHz to 50 GHz (8565E) | | | | | 3.2/3.0/4.0/4.0 |

Band switching uncertainty

±1 dB (added to relative frequency response for betweenband measurements)

Calibrator output

300 MHz x (1 \pm frequency reference accuracy⁴) at $-10~\mathrm{dBm}$ $\pm 0.3~\mathrm{dB}$

Input attenuator

Switching uncertainty (referenced to 10 dB attenuation) 30 Hz to 2.9 GHz for 20 to 70 dB settings of input attenuator: ± 0.6 dB/10 dB step, 1.8 dB maximum Repeatability ± 0.1 dB (nominal)

IF gain uncertainty

±1 dB (0 to -80 dBm reference levels with 10 dB input attenuation)

IF alignment uncertainty

 $\pm 0.5~\mathrm{dB}$ (additional uncertainty only when using 300 Hz RBW)

Resolution bandwidth switching uncertainty

±0.5 dB (relative to 300 kHz RBW)

^{1.} Operation below 9 kHz requires Option 006.

^{2.} Absolute flatness values referenced to 300 MHz CAL OUT

^{3.} Typical values at 25 °C

Frequency reference accuracy = aging x time since last adjustment + initial achievable accuracy + temperature stability

Pulse digitization uncertainty

(Pulse response mode, PRF >720/sweep time)

| | Log | Linear |
|--|-------------------------------|--|
| RBW ≤1 MHz RBW = 2 MHz Standard deviation (RBW <1 MHz) | <1.25 dB pk-pk <3 dB pk-pk | <4% of ref level <12% of ref level <0.2 dB (nominal) |

Time-gated spectrum analysis

| Gate delay ¹ | Edge mode | Level mode | |
|---|-------------------|------------|--|
| Range | 3 µs to 65.535 ms | ≤0.5 μs | |
| Resolution | 1 μs | | |
| Accuracy | ±1 μs | | |
| (From GATE TRIGGER INPUT to positive edge of GATE OUTPUT) | | | |

Gate length

Range 1 µs to 65.535 ms

Resolution 1 µs

Accuracy ±1 µs

(From positive edge to negative edge of GATE OUTPUT)

Delayed sweep

Trigger modesFree run, line, external, video

Range

Non-Option 007¹ +2 μ s to +65.535 ms Option 007, sweep time <30 ms -9.9 ms to +65.535 ms sweep time \geq 30 ms +2 μ s to +65.535 ms

 $\begin{array}{ll} \textbf{Resolution} & 1 \ \mu s \\ \textbf{Accuracy} & \pm 1 \ \mu s \\ \end{array}$

Demodulation

Spectrum demodulation

Modulation type AM and FM

Audio output Speaker and phone jack

with volume control

Marker pause time 100 ms to 60 s (nominal)

^{1.} Up to 1 μs jitter due to 1 μs resolution of gate delay clock

Inputs/outputs, Agilent 8560 E-series

(All values are nominal)

| Front panel | connectors |
|-------------|------------|
| RF innut | |

Amplitude

| KF INPUT | |
|----------------------------|---------------------------------|
| 8560E, 8561E, 8562E, 8563E | Type N female, 50 Ω |
| (Option 026, 8563E only) | APC 3.5 mm male, 50 Ω |
| 8564E, 8565E | APC 2.4 mm male, 50 Ω |
| VSWR (≥10 dB atten) | |
| 30 Hz to 2.9 GHz | <1.5:1 dB |
| 2.9 GHz to 50 GHz | <2.3:1 dB |
| LO emission level | |
| (Average with 10 dB atten) | ≤80 dBm |
| IF input | SMA female, 50 Ω |
| Frequency | 310.7 MHz |
| Full screen level | –30 dBm |
| Gain compression | –23 dB |
| First LO output | SMA female, 50 Ω |
| Frequency | 3.000 - 6.8107 GHz ¹ |
| | |

| Cal output | BNC female, 50 Ω |
|-------------|-------------------------|
| Probe power | +15 Vdc, -12.6 Vdc, and |
| | Gnd (150 mA max each) |

 $+16.5 \text{ dBm } \pm 2.0 \text{ dB}^{1}$

Rear panel connectors

| Earphone | Subminiature mono jack, | | |
|----------|-------------------------|--|--|
| | 0.2 W into 4 Ω | | |

10 MHz REF In/Out Shared BNC female, 50 Ω

Output freq accuracy $\pm (10 \text{ MHz x freq ref})$

accuracy)

Output amplitude 0 dBm

Input amplitude -2 to +10 dBm **Video output** BNC, 50 Ω

Amplitude (RBW \geq 300 Hz) 0 to +1 V full scale

LO sweep frequency analog voltage output

(LO sweep or V/GHz function selectable from the front

panel, BNC female, 120 Ω)

LO sweep output 0 to 10 V (no load) **Frequency analog voltage output** (internal mixer mode)

Output ramp voltage proportional to start and stop

frequencies.

Transfer function: 0.5 V/GHz **0.5 V/GHz output** (external mixer mode)

Output ramp voltage proportional to LO frequency:

(LO = 3 to 6.8107 GHz)

Transfer function: (1.5 V/GHz x LO frequency (GHz)

-0.2054) ±50 mV (typ)

Blanking/gate

Output Shared BNC female, 50 Ω

Blanking mode

During sweep Low TTL level
During retrace High TTL level

Gate mode

Gate on High TTL level Gate off Low TTL level

External/gate

Trigger input Shared BNC female, >10 k Ω

Settable to high TTL or low TTL

GPIB IEEE-488 bus connector

Interface functions SH1, AH1, T6, L4, LE0, RL1, PP1,

DC1, DT1, C1, C28, TE0, SR1

Direct printer output Supports HP 3630A PaintJet

printer, HP 2225A ThinkJet printer

Direct plotter output Supports HP 7225A/7440A/

7470A/7475A/7550A

9

^{1.} Option 002: 3.9107 to 6.8107 GHz, +14.5 dBm ±3.0 dB

Options

Option 001 second IF output, Agilent 8560 series

(All values are nominal)

| 3 dB bandwidth NF conversion gain | 8560E | 8561E | 8562E | 8563E | 8564E,8565E |
|---|----------------------------|-----------------------------|-----------------------------|-----------------------------|-----------------------------|
| 30 Hz to 2.9 GHz ¹ | >25 MHz 24 dB 1.2 dB | >25 MHz 25 dB -6.5 dB | >25 dB 20 dB -1.2 dB | >25 MHz 25 dB -1.2 dB | >25 MHz 28 dB -1.2 dB |
| 2.9 GHz to 6.5 GHz | | >30 MHz 26 dB -1 dB | >30 MHz 22 dB -3 dB | >30 MHz 22 dB -1 dB | >30 MHz 23 dB -1 dB |
| 6.5 GHz to 13.2 GHz | | | >37 MHz 26 dB -5.7 dB | >37 MHz 26 dB -5.7 dB | >37 MHz 28 dB -5.7 dB |
| 13.2 GHz to 22 GHz | | | | >45 MHz 30 dB -8 dB | >45 MHz 32 dB -8 dB |
| 22 GHz to 26.8 GHz | | | | >45 MHz 32 dB –8 dB | >45 MHz 35 dB -8 dB |
| 26.8 GHz to 31.15 GHz | | | | | >25 MHz 28 dB –9 dB |
| 31.15 GHz to 40 GHz | | | | | >25 MHz 38 dB –19 dB |
| 40 GHz to 50 GHz | | | | | >25 MHz 42 dB -23 dB |

Option 002 built-in tracking generator² (8560E only)

Frequency specifications

300 kHz to 2.9 GHz Frequency range

Accuracy

After peaking ±(frequency reference

accuracy x tuned frequency $+5\% \times span + 295 Hz$

Tracking drift (nominal) Usable in 1 kHz RBW

after 5-minute warm-up, usable in 300 Hz RBW

after 30-minute warm-up.

Minimum RBW 300 Hz3

Amplitude specifications

Output level -10 dBm to +1 dBm

(10 dBm to +2.8 dBm typical)

Resolution 0.1 dB

Accuracy

Vernier ± 0.20 dB/dB, ± 0.5 dBm

max (25 °C ±10 °C)

Absolute ±0.75 dB Level flatness ±2.0 dB

Effective source match 1.92:1 (nominal)

Total absolute accuracy ±3.25 dB

^{1.} DC coupled for frequencies below 100 kHz. Option 006 required for operation below 9 kHz in 8563E, 8564E, 8565E.

^{2.} Option 002 deletes millimeter external mixer capability (Second IF input is deleted)
3. Tracking generator not usable with resolution bandwidths ≤100 Hz

Option 002 built-in tracking generator (8560E only), continued

| Spurious output (at +1 dBm | n output power) | Dynamic range ² | |
|--|----------------------|----------------------------|-------------------|
| Harmonic spurious | –25 dBc | 300 kHz to 1 MHz | 96 dB |
| Non-harmonic spurious | | 1 MHz to 2.7 GHz | 116 dB |
| 300 kHz to 2.0 GHz | –27 dBc | 2.7 to 2.9 GHz | 111 dB |
| 2.0 GHz to 2.9 GHz | –23 dBc | Power sweep | 10 dB range, |
| LO feedthrough | –16 dBm | | 0.1 dB resolution |
| , and the second | (3.9 GHz to 6.8 GHz) | Inputs/outputs | |

Residuals (RF-Power-Off) -78 dBm

(300 kHz to 2.9 GHz

Dynamic range TG feedthrough¹

 RF output (front panel) Type-N female, 50 Ω (nominal)

Maximum safe reverse level +30 dBm, ±30 Vdc

External ALC input(rear panel)

BNC female, use with negative detector

Environmental specifications, Agilent 8560 E-series

Per MIL-T-28800, type III, class 33, style C

| Calibration interval | |
|----------------------------|---------------------------------|
| 8560E, 8561E, 8562E, 8563E | 2 years |
| 8564E, 8565E | 1 year |
| Warm-up time | 5-minutes in ambient conditions |

Temperature −10 °C to +55 °C (oper-

ating); -51 °C to +71 °C

Humidity 95% @ 40 °C for 5 days
Rain resistance Drip-proof at 16 liters/

hour/sq. ft.

Altitude 15,000 ft. (operating),

50,000 ft. (non-operating)

Pulse shock (half sine)
30 g for 11 ms duration
8-inch drop on six
faces and eight

corners

Electromagnetic compatibility Conducted and radiated

interference in compliance with CISPR Pub. 11 (1990). Meets Mil-STD-461C, part 2, with certain exceptions. Power requirements

115 VAC operation:
90 to 140 V rms,
3.2 A rms max,
47 to 440 Hz
230 VAC operation:
180 to 250 V rms,
1.8 A rms max,

Maximum power dissipation

8560E, 8561E, 8562E, 8563E 180 W 8564E, 8565E 260 W

Audible noise (nominal) <5.0 Bels power at room temp (ISO DP7779)

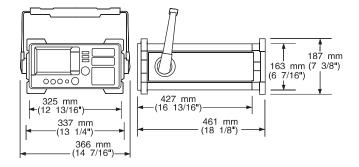
Dimensions (w/o handle, cover) 337 mm W x 187 mm H

x 461 mm D

47 to 66 Hz

Weight (nominal)

8560E, 8561E, 8562E, 8563E 20 kg (44 lbs) 8564E, 8565E 21 kg (46 lbs)



^{1.} Leakage measured with maximum power into 50 Ω and with 50 Ω on RF input

^{2.} Difference between maximum power output and tracking generator feedthrough

^{3. 8564}E, 8565E: Class 5

Agilent Technologies' Test and Measurement Support, Services, and Assistance

Agilent Technologies aims to maximize the value you receive, while minimizing your risk and problems. We strive to ensure that you get the test and measurement capabilities you paid for and obtain the support you need. Our extensive support resources and services can help you choose the right Agilent products for your applications and apply them successfully. Every instrument and system we sell has a global warranty. Support is available for at least five years beyond the production life of the product. Two concepts underlie Agilent's overall support policy: "Our Promise" and "Your Advantage."

Our Promise

"Our Promise" means your Agilent test and measurement equipment will meet its advertised performance and functionality. When you are choosing new equipment, we will help you with product information, including realistic performance specifications and practical recommendations from experienced test engineers. When you use Agilent equipment, we can verify that it works properly, help with product operation, and provide basic measurement assistance for the use of specified capabilities, at no extra cost upon request. Many self-help tools are available.

Your Advantage

"Your Advantage" means that Agilent offers a wide range of additional expert test and measurement services, which you can purchase according to your unique technical and business needs. Solve problems efficiently and gain a competitive edge by contracting with us for calibration, extra-cost upgrades, out-of-warranty repairs, and on-site education and training, as well as design, system integration, project management, and other professional services. Experienced Agilent engineers and technicians worldwide can help you maximize your productivity, optimize the return on investment of your Agilent instruments and systems, and obtain dependable measurement accuracy for the life of those products.

For more assistance with your test and measurement needs go to:

www.agilent.com/find/assist

Or contact the test and measurement experts at Agilent Technologies

(During normal business hours)

United States:

(tel) 1 800 452 4844

Canada:

(tel) 1 877 894 4414 (fax) (905) 206 4120

Europe:

(tel) (31 20) 547 2000

Japan:

(tel) (81) 426 56 7832 (fax) (81) 426 56 7840

Latin America:

(tel) (305) 267 4245 (fax) (305) 267 4286

Australia:

(tel) 1 800 629 485 (fax) (61 3) 9272 0749

New Zealand:

(tel) 0 800 738 378 (fax) 64 4 495 8950

Asia Pacific:

(tel) (852) 3197 7777 (fax) (852) 2506 9284

Product specifications and descriptions in this document subject to change without notice.

Copyright © 2000 Agilent Technologies Printed in USA, December 15, 2000 5965-8078E



99 Washington Street Melrose, MA 02176 Fax 781.665.0780

